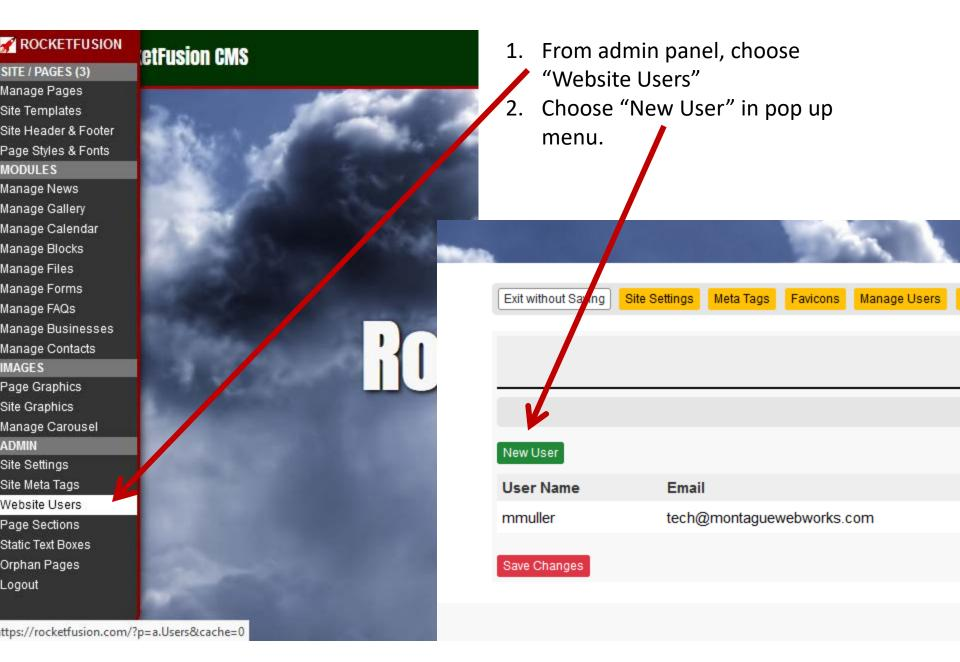
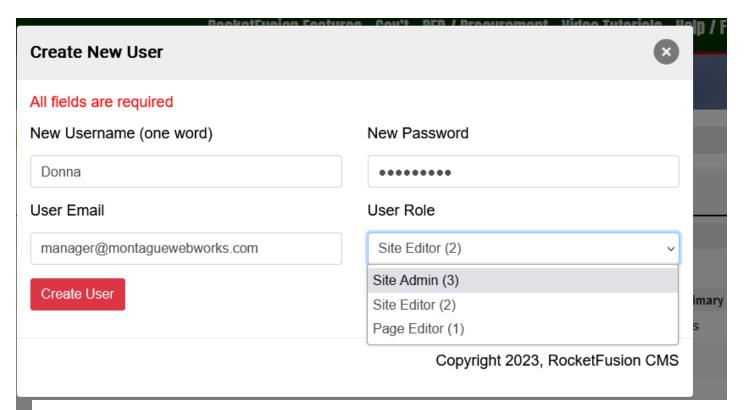
Adding and Managing Users





Fill in Name, Add Password, Add Email (email can be used if someone forgets their password and needs to have it sent).

Choose User Role

Site Admin: Has full control over website, including settings and management of all content. Full admin panel access.

Site Editor: Can edit content site-wide but can't manage categories, modules or settings.

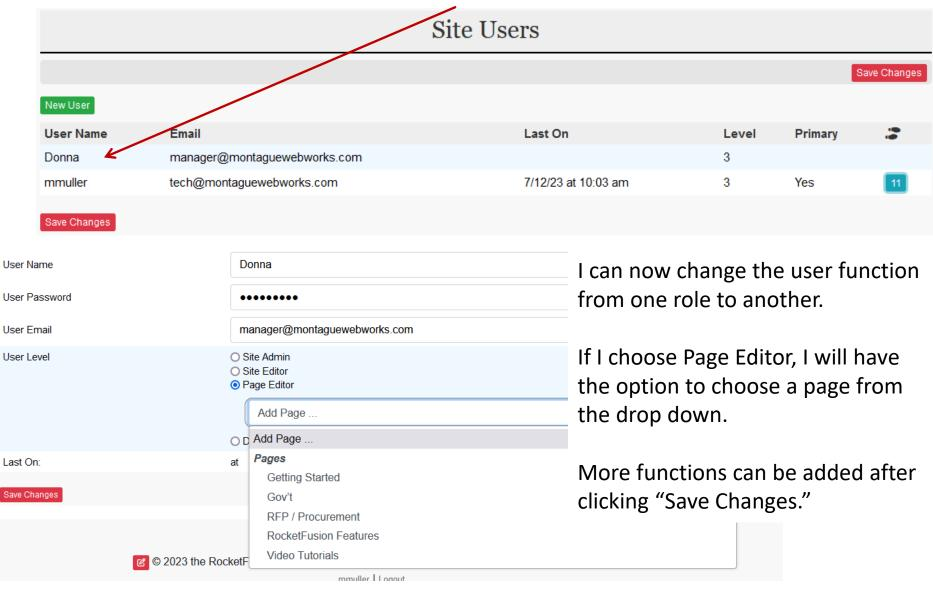
Does not see all options on admin panel dropdown.

Page Editor: Can only edit pages they have been assigned.

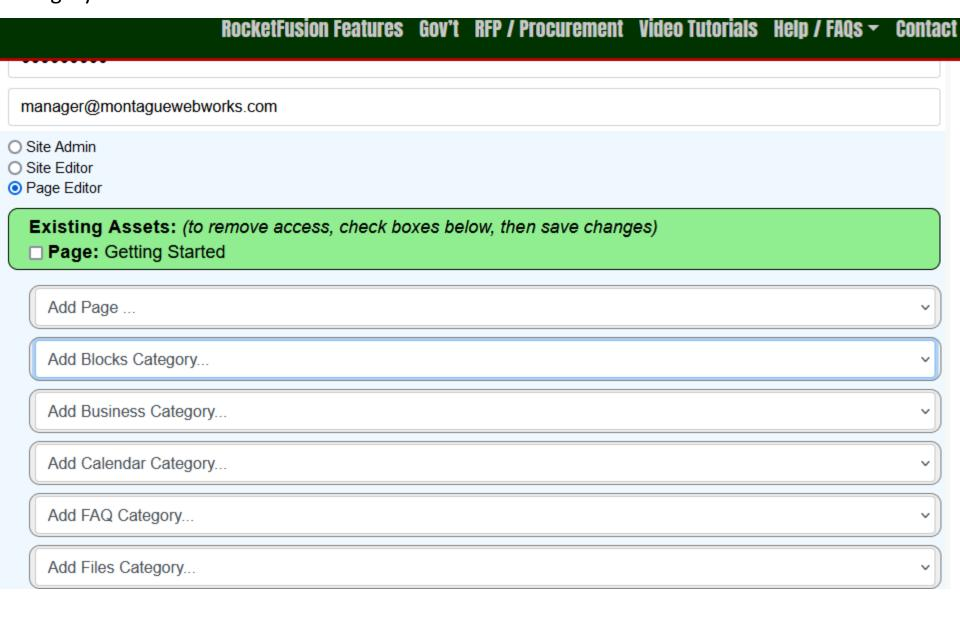
Click on "Create User"

You will now see your new user in the list.

If you wish to make changes to a user click on their name.

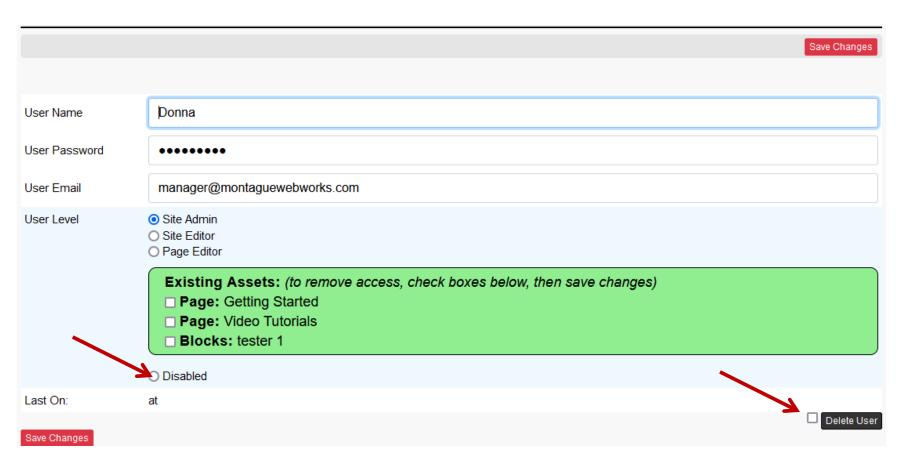


This screen shows my page permissions (from previous) each time you add a level of function for an individual you will need to save the changes to add more. You can only add one page or category at a time.



A few more notes:

- 1. I changed back to a "Site Admin" but my "Existing Assets" still show, why?
 - a) This is set up this way in case someone accidently changes a page editor role, it is easy to revert permissions back without resetting them. The higher role will always override.
- 2. Note that you can disable users or delete them. Remember to save changes.



Finally, you can track someone's usage on the site. Notice the little footprints? I have been logged in as Mik to create this slideshow. Notice the footprints and little blue box below? Click on the box.



acti	Search:						Show 25 \$ entries
ear	Notes	Include ↑↓	Record ↑↓	Type ↑↓	Action ↑↓	IP Num ↑↓	Date ↑↓
	users	admin	ď	a	Display	71.234.186.80	23-07-12 10:44
clic	UPDATE Admin 3	admin	ď	a	Display	71.234.186.80	23-07-12 10:44
to r	users	admin	ď	a	Display	71.234.186.80	23-07-12 10:42
to p	UPDATE Admin 3	admin	ď	a	Display	71.234.186.80	23-07-12 10:42
	INSERT AdminPage 3 p-23	admin	ď	a	Display	71.234.186.80	23-07-12 10:42
C	INSERT AdminModule 3 3 Bloc	admin	ď	a	Display	71.234.186.80	23-07-12 10:42
Stil	users	admin	ď	a	Display	71.234.186.80	23-07-12 10:34
out	UPDATE Admin 3	admin	ď	a	Display	71.234.186.80	23-07-12 10:34
out	INSERT AdminPage 3 p-1	admin	ď	a	Display	71.234.186.80	23-07-12 10:34
	NewUser	admin	ď	a	Display	71.234.186.80	23-07-12 10:26
	INSERT INTO Admin 3	admin	ď	a	Display	71.234.186.80	23-07-12 10:26
	users	admin	ď	a	Display	71.234.186.80	23-07-12 10:11
	DELETE Admin 2	admin	ď	a	Display	71.234.186.80	23-07-12 10:11
	login successful	login	[2]	h	Display	71 234 186 80	23-07-12 10:08

mmuller (level 3) last login Wed, Jul 12, 2023 at 10:03:56 AM

You will see this log of activities. The default order is earliest to latest, but you can click on the arrow next to date to put the most recent on top.

Still need help? Please reach out to let us know!